

# CASCADIA 116

# SPECIFICATION LIST AND OPTIONAL EXTRAS

#### CABINS / SLEEPERS

- Standard
- Day cab
- Optional
- · 36" XT sleeper cab
- 48" XT sleeper cab

#### \* Sleeper cabs meet ADR 42/04 All cabs ECE R29 Compliant .

## 

#### ENGINE AND ENGINE EQUIPMENT

- Engine
   Detroit Diesel DD13
   GHG17 Emissions Level (exceeds Euro 6)
- · Standard
- 450hp (336 kW), 1,650 lb-ft
   Optional
  - 470hp (350 kW), 1,650 lb-ft
  - 505hp (377 kW), 1,850 lb-ft
- Exhaust
- Horizontal after-treatment system mounted RH under cab
- · Standard
- Horizontal tailpipe
- Optional
  - Gantry mounted RH vertical tailpipe
  - Gantry mounted dual vertical tailpipe, sleeper cab only
  - B-Pillar mounted RH vertical tailpipe (day cab only)
- Cooling
- Cooling
- Electronically controlled variable speed fan clutch
- 1400 in<sup>2</sup> radiator
  Air Compressor
- Standard
  BW BA-921 19.0CFM single
- air compressor Optional
- BW LK-862 34.8CFM dual air compressor

#### TRANSMISSION

- DT12 Automated Manual Transmission
- DT12-OHE Overdrive Highway
- DT12-OV Overdrive Vocational
- DT12-DHE Direct Drive Highway
   DT12-OVX Overdrive Extreme,
- with PowerLaunchEATON FULLER 18speed Manual
- EATON FULLER 185
   RTI 0-16918B
- · RTL0-16918B · RTL0-18918B
- RTL0-20918B

## ELECTRICAL Alternator options

- LN 2333GH 12V 185A brushless
- alternator DR 40-SI 12V 275A alternator
- Battery box options
- In cab passenger seat
- Between frame rails
- Outboard battery box mounted on LH (various location options)
- Auxiliary battery box option for parked HVAC system
- 12V AGM batteries

#### CLUTCH

- CLUTCH
   Detroit HD AMT Twin Plate Clutch
- Eaton Advantage 15-1/2"
- self-adjusting clutch

#### FRONT AXLE

#### Axle options

- Meritor FG-941 14,600lb
- · Detroit DA-F 16,000lb
- Suspension options
- · Freightliner Taper Leaf 14,600lb
- Freightliner Taper Leaf 16,000lb
- TRW TAS-85 power steering box

#### REAR AXLE

- Axle options
- Meritor MT40 14XG
- Meritor MT40 14XGP
- Meritor RT46 160GP
- Hendrickson HLM-2 pusher axle 6x4 only
   Meritor RS23-161 4x2 Only
- Suspension options
- Airliner 23k, 4x2 only Road Friendly Cert No. RF2013-Freightliner
- Airliner 40k, Road Friendly Cert No. BE2013\*
- Airliner 46k, Road Friendly Cert No. RF2013\*
- Freightliner Lift Axle Rear Suspension, Lift axle and Airliner 46k only.
- Road Friendly No. RF2112
  Driver controlled differential locks
- \*Rear Axle Spread 1,295mm
- DRIVELINE
- Meritor RPL25SD
- Meritor RPL35

#### BRAKES

- Brake options
- Meritor Q+ cast S-Cam brakes
- Bendix ADB22X air disc brakes
- WABCO 6S/6M ABS
- Electronic Stability Control (ESC)

## • Frame

- 8 x 88 x 281mm
- Section modulus: 196.5cm3

**CAB FEATURES – INTERIOR** • Variety of seat options – ISRI, Sears

TV mount (all sleepers) Under Bunk Dometic CD30 Fridge

(48" sleeper optional)

Premium insulation

telematics system

**INSTRUMENTS** 

Generous interior storage

Single piece windscreen

• 5" driver display screen

and USB connector

Gauge package

Steering wheel controls

Radio with Bluetooth, AUX input

and 10" infotainment (optional)

ASSURANCE

SAFETY EQUIPMENT

to 0kmh

for events

Lights (DRL)

**CAB FEATURES – EXTERIOR** 

Back of cab utility lights

LED fog lights (optional)

Detroit Assurance 5.0

Intelligent high-beam

Side Guard Assist (SGA)

Active Brake Assist (ABA)

Adaptive Cruise Control (ACC)

Lane Departure Warning (LDW)

Automatic wipers/headlamps

Detroit Connect with fuel, safety

LED headlamps with Daytime Running

· Hood mounted heated mirrors (optional)

analytics and video capture

Digital dash displays with 12" cluster

DETROIT

Self-cancelling turn signals

•

Optimised Idle HVAC (sleeper cab only)

Parked HVAC system available

compressor, Sleeper Cab only

Battery powered air conditioning

Prewire for UHF radio, beacons, PTO,

Interior grab handles (A and B pillar)

- RBM: 161,338Nm
- Yield strength: 827MPa
- 11 x 85 x 287mm
- Section modulus: 340cm3
- RBM: 281,445Nm
- Yield strength: 827MPa
- Wheelbases from 4325-7175mm
- Integrated FUPD bumper
- Integrated FUPD bullbar (optional)
   Integrated Road Train FUPD bullbar (optional)

510L, 530L, 535L, 600L\*, 775L\*

\*Integrated step in 490L, 600L, 775L

227L, 264L, 302L, 340L, 378L,

453L, 528L, 567L, 416L

227L, 227L/189L Split,

Michelin X Multiway 3D XZE

Michelin X Multi Z 11R22.5

Michelin X Multi D 11R22.5

Michelin X Multi Z 275/70R22.5

Michelin X Multi Z 275/70R22.5

8.25" x 22.5" ALCOA ULA18X

8.25" x 22.5" ALCOA ULA18X

8.25" x 22.5" Accuride steel disc

\*Alcoa Dura-Black finish available on alloy wheels

8.25" x 22.5" Alcoa ULTRAx ONE

8.25" x 22.5" Accuride steel disc

9.00" x 22.5" Alcoa ULTRAx 89U64X

Michelin X Line Energy 315/80R22.5

#### FUEL TANKS

- Large Cross Section (LCS)
- · 735x700mm cross section
- Options available
   320L, 360L, 430L, 480L, 490L\*,

Round fuel tanks

Options available

Round Hydraulic Tanks

227/227 Split

49L, 87L or 200L

DEF tanks

295/80R22.5

TYRES

Drive

WHEELS

Steer

Drive

Steer

25" diameter

Seam to seam steps





#### TARE MASS

Cascadia 116 Day Cab 6x4:

Wheelbase (mm)	Front (kg)	Rear (kg)	Total (kg)
4325	4,400	3,440	7,840

Tare mass is for the standard vehicle and includes all fluids, less fuel, less driver and passenger. Tare mass is calculated and subject to variation. For further details regarding the mass options, please discuss with your authorised Freightliner Dealer.

#### DIMENSIONS

Cascadia <sup>-</sup>	116:	
-----------------------	------	--

Cab Type	BBC (mm)	Cab Height (mm)
Day Cab	2,970	3,030
36" XT	3,670	3,455
48" XT	3,970	3,455

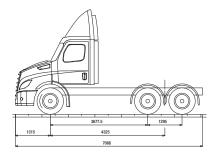
Heights excluding aero device.

#### RATINGS

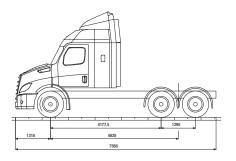
- GVM/GCM Ratings are for standard equipment only in on-highway operation
- Off-highway operations and higher GCM's require application approval from Daimler Truck AuP
- Ratings vary depending on equipment selected •

AUSTRALIA RATINGS					
Configuration	4x2	6x4	8x4		
GVM	16.5t	26t	31.5t		
GCM	21t	Up to 70t (B-Double) Up to 85t (A-Double)	Up to 70t (Road Train)		

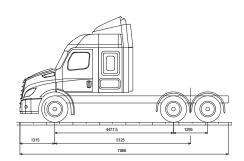
	NEW ZEALAND RATINGS				
Configuration	4x2	6x4	8x4		
GVM	16.5t	24t	28t		
GCM	21t	Up to 65t	Up to 65t		



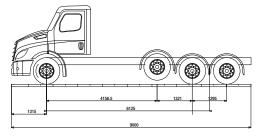
#### DAY CAB



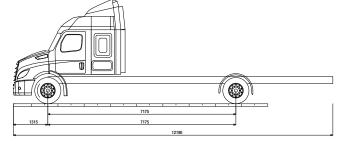
#### 36" XT SLEEPER CAB



#### 48" XT SLEEPER CAB



DAY CAB 8x4 (6x4 with Pusher Lift Axle) \*Available with sleeper cabs



48" XT Sleeper Cab 4x2 4x2 only available in 48" XT Sleeper

#### **SCAN HERE TO CONTACT DEALER**



To speak to your nearest authorised Freightliner Dealer, call 1800 033 557 or visit freightliner.co.nz . Freightliner is a registered trademark of Daimler Trucks North America LLC. Information in this brochure is correct as at May 2023.

© Daimler Truck Australia Pacific Pty Ltd ACN 618 413 282