

SPECIFICATION LIST AND OPTIONAL EXTRAS

CABINS / SLEEPERS

- Standard
- Day cab
- Optional
- 36" XT sleeper cab
- 48" XT sleeper cab
- 60" XT sleeper cab
- 60" RR sleeper cab

*Sleeper cabs meet ADR 42/04 All cabs ECE R29 Compliant



ENGINE AND ENGINE EQUIPMENT

- Engines
- Detroit Diesel DD16
- **GHG17 Emissions Level**
- (exceeds Euro 6)
- Standard
- 500 hp (373 kW), 1,850 lb-ft
- **Optional**
 - 530 hp (395 kW), 1,850 lb-ft
- 560 hp (418 kW), 1,850 lb-ft
- 600 hp (447 kW), 1,850 lb-ft
- 560 hp (418 kW), 2,050 lb-ft
- 600 hp (447 kW), 2,050 lb-ft
- Exhaust
- Horizontal after-treatment system mounted RH under cab
- Standard
 - Horizontal tailpipe
- Optional
 - Gantry mounted RH vertical tailpipe
- Gantry mounted dual vertical
- B-Pillar mounted RH vertical tailpipe (day cab only)
- Cooling
- 1600 in 2 radiator
- Air Compressor
- Standard
- BW BA-921 19.0CFM single air compressor
- - BW LK-862 34.8CFM dual air compressor

ELECTRICAL

- Alternator options
- LN 2333GH 12V 185A brushless alternator
- DR 40-SI 12V 275A alternator

- · Battery box options
- In cab passenger seat
- Between frame rails
- Outboard battery box mounted on LH frame (various location options)
- Auxiliary battery box option for parked HVAC system
- 12V AGM batteries

TRANSMISSION

- DT12 Automated Manual Transmission
- DT12-HE Overdrive Highway
- DT12-OV Overdrive Vocational
- DT12-DHE Direct Drive Highway DT12-OVX Overdrive Extreme,
- with PowerLaunch
- EATON FULLER 18speed Manual
- RTLO-20918B
- RTL0-22918B

CLUTCH

- · Detroit HD AMT clutch
- **Detroit HD AMT Twin Plate Clutch**

FRONT AXLE

- Axle options
- Meritor FG-941 14,600 lb
- Detroit DA-F 16,000lb
- Suspension options
- Freightliner Taper Leaf 14,600lb
- Freightliner Taper Leaf 16,000lb
- TRW TAS-85 power steering box

REAR AXLE

- Axle Options
- Meritor RT46-160GP
- Dana D52-190P
- Hendrickson HLM-2 pusher axle
- SUSPENSION OPTIONS
 - Airliner 46k, Road Friendly Cert No. RF2013*
 - Freightliner Lift Axle Rear Suspension, WHEELS Lift axle and Airliner 46k only. Road Friendly No. RF2112
- NEWAY 52k** RF2002

*Rear Axle Spread 1,295mm **Rear Axle Spread 1,372mm

DRIVELINE

- Meritor RPL25SD
- Meritor RPL35

BRAKES

- Brake options
- Meritor Q+ cast S-Cam brakes
- Bendix ADB22X air disc brakes
- WABCO 6S/6M ABS
- Electronic Stability Control (ESC)

CHASSIS

- Frame
- 11 x 85 x 287mm
- Section modulus: 340cm3
- RBM: 281,445Nm
- Yield strength: 827MPa
- Wheelbases from 4325-7175mm
- Integrated FUPD bumper
- Integrated FUPD bullbar (optional)
- Integrated Road Train FUPD bullbar (optional)

FUEL TANKS

- · Large Cross Section (LCS)
- 735x700mm cross section
- Options available
 - 320L, 360L, 430L, 480L, 490L*, 510L, 530L, 535L, 600L*, 775L*
- Round Hydraulic Tanks 227L, 227L/189L Split, 227/227 Split
- *Integrated step in 490L, 600L, 775L
- Round fuel tanks
- Seam to seam steps
- 25" diameter Options available
 - 227L, 264L, 302L, 340L, 378L, 453L, 528L, 567L, 416L
- DEF tanks
- 49L, 87L or 200L

TYRES

- Steer
- Michelin X Multi HLZ 385/65R22.5
- Michelin X Multiway 3D XZE 295/80R22.5
- Michelin X Line Energy 315/80R22.5
- Michelin X Multi Z 11R22.5
- Michelin X Multi Z 275/70R22.5
- Drive
- Michelin X Multi D 11R22.5 Michelin X Multi Z 275/70R22.5

- 8.25" x 22.5" ALCOA ULA18X
- 8.25" x 22.5" Alcoa ULTRAx ONE
- 8.25" x 22.5" Accuride steel disc
- 12.25" x 22.5" Alcoa LVL ONE 82462X 9.00" x 22.5" Alcoa ULTRAx 89U64X
- Drive
- 8.25" x 22.5" ALCOA ULA18X
- 8.25" x 22.5" Accuride steel disc *Alcoa Dura-Black finish available on alloy wheels

CAB FEATURES - INTERIOR

- · Variety of seat options ISRI and Sears
- TV mount (all sleepers), Microwave and refrigerator provision (60" sleeper only)
- Optimised Idle HVAC (sleeper cab only)
- Under Bunk Dometic CD30 Fridge (48" and 60" sleeper option)
- Parked HVAC system available
- Battery powered air conditioning compressor, Sleeper Cab only
- Premium insulation
- Prewire for UHF radio, beacons, PTO,
- telematics system
- Generous interior storage
- Single piece windscreen Interior grab handles (A and B pillar)

- **INSTRUMENTS**
- 5" driver display screen
- Steering wheel controls Radio with Bluetooth, AUX input and USB
- Self-cancelling turn signals
- Gauge package Digital Dash Displays With 12" Cluster And 10" (optional)



ASSURANCE

- **SAFETY EQUIPMENT**
- Detroit Assurance 5.0
- Active Brake Assist (ABA) Adaptive Cruise Control (ACC) Lane Departure Warning (LDW)
- to Okmh
- Intelligent high-beam
- Automatic wipers/headlamps
- Side Guard Assist (SGA) Detroit Connect with fuel, safety analytics and video capture for events

- **CAB FEATURES EXTERIOR**
- Back of cab utility lights LED headlamps with Daytime Running
- Lights (DRL) · LED fog lights

AIRBAGS

- Steering Wheel Mounted
- . B-Pillar Mounted (RollTek)



TARE MASS

Cascadia 126 Day Cab 6x4:

| Wheelbase (mm) | Front (kg) | Rear (kg) | Total (kg) |
|----------------|------------|-----------|------------|
| 4425 | 4,600 | 3,600 | 8,200 |

Tare mass is for the standard vehicle and includes all fluids, less fuel, less driver and passenger. Tare mass is calculated and subject to variation. For further details regarding the mass options, please discuss with your authorised Freightliner Dealer.

DIMENSIONS

Cascadia 126:

| Cab Type | BBC (mm) | Cab Height (mm) |
|----------|----------|-----------------|
| Day Cab | 3,220 | 3,030 |
| 36" XT | 3,920 | 3,455 |
| 48" XT | 4,220 | 3,455 |
| 60" XT | 4,520 | 3,455 |
| 60" RR | 4,520 | 4,065 |

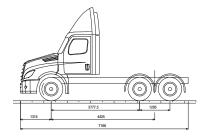
Heights excluding aero device.

RATINGS

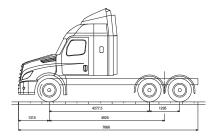
- GVM/GCM Ratings are for standard equipment only in on-highway operation.
- Off-highway operations and higher GCM's require application approval from Daimler Truck AuP
- · Ratings vary depending on equipment selected

| AUSTRALIA RATINGS | | | | |
|-------------------|---|---|--|--|
| Configuration | 6x4 | 8x4 | | |
| GVM | 26t | 31.5t | | |
| GCM | Up to 80t (B Double) Up to 145t (Road Train) | Up to 80t (B Double) Up to 110t (Road Train) | | |

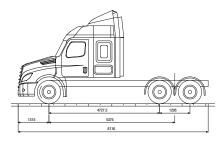
| NEW ZEALAND RATINGS | | | | |
|---------------------|------------|------------|--|--|
| Configuration | 6x4 | 8x4 | | |
| GVM | 24t | 28t | | |
| GCM | Up to 145t | Up to 145t | | |



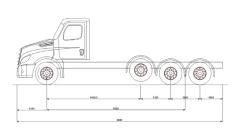
DAY CAB



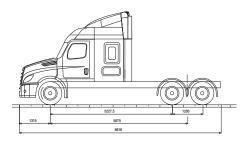
36" XT SLEEPER CAB



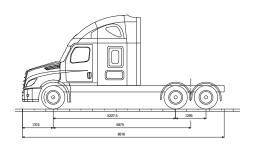
48" XT SLEEPER CAB



8X4 DAY CAB



60" XT SLEEPER CAB



60" RR SLEEPER CAB

SCAN HERE TO CONTACT DEALER



To speak to your nearest authorised Freightliner Dealer, call 1800 033 557 or visit freightliner.co.nz.

Freightliner is a registered trademark of Daimler Trucks North America LLC. Information in this brochure is correct as at May 2023.

© Daimler Truck Australia Pacific Pty Ltd ACN 618 413 282